



UNLIMITED CREATIVITY.

RELIABLE RESULTS.

SUPERIOR CONDITION.



## THE LIGHTENING PORTFOLIO WITH PURPOSE

## **ARTIST FAVORITE**



BLOND STUDIO 9
POWDER



MULTI-TECHNIQUES 8



PLATINIUM PLUS
CLASSIC & AMMONIA-FREE
PASTE



FREEHAND TECHNIQUES POWDER




MAJIMÈCHES STEP 1 & 2 CREAM



SUNKISSED LIGHTENING

	9 LEVELS	8 LEVELS	7 LEVELS	6 LEVELS	5 LEVELS	2 LEVELS
BEST FOR	Fast lift on dark bases	Fast lightening high lift	Conditioning while lightening	Balayage	Honey blonde highlights	Base breaking tone correcting


## THE ARTISTS WHO CAPTURE IT



THE ESSENTIAL: Sunkissed Lightening Oil

**WHY:** Sunkissed Lightening Oil is one of my favorite tools for creating soft blonde effects. It gives the perfect shift to a natural base after a highlighting service.

**GLOSS TO FINISH: DIA Richesse Metal .11** 



THE ESSENTIAL: Platinium Plus

**WHY:** The consistency of Platinium Plus is perfect for foiling because the paste holds the hair in place. It is great for precise, creative work.

**GLOSS TO FINISH:** DIA Light 10.12 + 10.21




THE ESSENTIAL: Blond Studio 9

**WHY:** Blond Studio 9 provides ultra clean tonal results, which is perfect for that natural-looking, French Balayage result.

GLOSS TO FINISH: DIA Light 10.21

## THE ARTISTS WHO CAPTURE IT



THE ESSENTIAL: Blond Studio 9

**WHY:** Blond Studio 9 is amazing at neutralizing. Most times with Sombré techniques, you're working with a dark base. Blond Studio 9 will give you that cool, natural grow-out result your client is looking for.


**GLOSS TO FINISH:** DIA Light 9.11



THE ESSENTIAL: Multi-Techniques 8

**WHY:** Multi-Techniques 8 is my go-to for foiling because it can be used on and off scalp. Plus- it stays put inside of the foils.

**GLOSS TO FINISH:** DIA Light Clear



THE ESSENTIAL: Majimèches Step 1 & 2

**WHY:** Majimèches Highlighting Crème gives a controlled lift and creates the perfect honey blonde highlights.

**GLOSS TO FINISH:** DIA Light 8.34